

Review - Seasons, Phases and Eclipse

1. Which of the following shows winter in the Northern Hemisphere?


a.




b.



c.




d.




2. Which of the following shows **summer** in the Northern Hemisphere?


a.




b.



c.



d.




3. Which **phase of the moon** is visible from Earth in this diagram:





4. Which **phase of the moon** is visible from Earth in this diagram:






5. Which **phase of the moon** is visible from Earth in this diagram:








6. In this diagram, if everything is lined up exactly, what type of **eclipse** is visible from Earth?







7. In this diagram, if everything is lined up exactly, what type of **eclipse** is visible from Earth?



